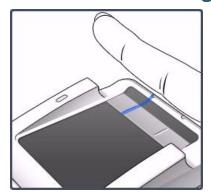
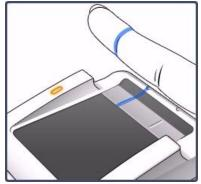
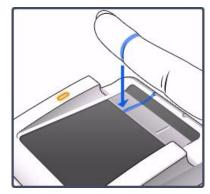


Place the first finger joint to the white line on the device







In case you have a device in hand



In case you use an optional stand



- For FVA-U3SX or FVA-U2SXA, gently place your finger on the device.
- For **FVA-U2SX**, firmly place your finger on the device and hold for a moment, then rest your finger gently on the device.
- * If you are not sure which model you are using, please try the method for FVA-U2SX.

It is ideal to place a finger similarly both for enrollment and authentication. Being careful to follow the procedures above at enrollment and it would make any subsequent operations easy.